

Vishay Semiconductors

Schottky Diodes

Features

- These diodes feature very low turn-on voltage and fast switching.
- These devices are protected by a PN junction guard ring against excessive voltage, such as electrostatic discharges.
- Space saving LLP package

Mechanical Data

Case:LLP75-3B Plastic Package

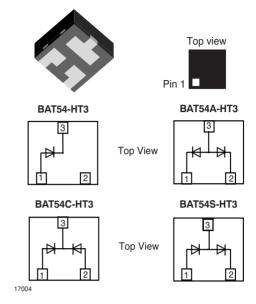
Molding Compound Flammability Rating:

UL 94 V-0

Terminals: High temperature soldering guaranteed:

260 °C/10 sec. at terminals

Weight: 5 mg



Parts Table

Part	Ordering code	Marking	Remarks
BAT54-HT3	BAT54-HT3-GS08	L4	Tape and Reel
BAT54A-HT3	BAT54A-HT3-GS08	L5	Tape and Reel
BAT54C-HT3	BAT54C-HT3-GS08	L6	Tape and Reel
BAT54S-HT3	BAT54S-HT3-GS08	L7	Tape and Reel

Absolute Maximum Ratings

T_{amb} = 25 °C, unless otherwise specified

Parameter	Test condition	Symbol	Value	Unit
Repetitive peak reverse voltage=Working peak reverse voltage		V_{RRM}	30	V
Forward continuous current		I _F	200	mA
Repetitive peak forward current		I _{FRM}	300	mA
Surge forward current current		I _{FSM}	600	mA
Power dissipation		P _{tot}	230	mW

Thermal Characteristics

 T_{amb} = 25 °C, unless otherwise specified

Parameter	Test condition	Symbol	Value	Unit
Thermal resistance junction to ambiant air		$R_{ hetaJA}$	430	°C/W
Junction temperature		Tj	125	°C
Storage temperature range		T _S	- 65 to + 150	°C

Document Number 85690 www.vishay.com

Rev. 5, 11-Sep-03

BAT54-HT3 to BAT54S-HT3

Vishay Semiconductors



Electrical Characteristics

T_{amb} = 25 °C, unless otherwise specified

Parameter	Test condition	Symbol	Min	Тур.	Max	Unit
Reverse Breakdown voltage	100 μA pulses	V _(BR)	30			V
Leakage current	Pulse test t_p < 300 μ s, θ < 2 % at V_R = 25 V				2	μΑ
Forward voltage	$I_F = 0.1 \text{ mA}, t_p < 300 \mu\text{s}, \theta < 2 \%$	V _F			240	mV
	$I_F = 1 \text{ mA}, t_p < 300 \ \mu\text{s}, \theta < 2 \%$	V _F			320	mV
	I_F = 10 mA, t_p < 300 μ s, θ < 2 %	V _F			400	mV
	I_F = 30 mA, t_p < 300 μ s, θ < 2 %	V_{F}			500	mV
	I_F = 100 mA, t_p < 300 μ s, θ < 2 %	V_{F}			1000	mV
Capacitance	V _R = 0 V, f = 1 MHz	C _{tot}			12	pF
Reverse recovery time	I_F = 10 mA , I_R = 10 mA to I_R = 1 mA, R_L = 100 Ω	t _{rr}			5	ns

Typical Characteristics (T_{amb} = 25 °C unless otherwise specified)

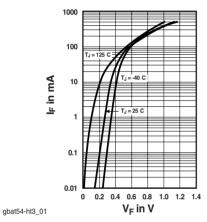


Figure 1. Typical Forward Voltage Forward Current at Various Temperatures

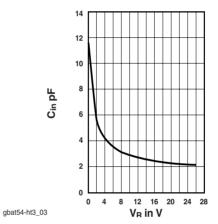


Figure 3. Typical Capacitance $^{\circ}$ C vs. Reverse Applied Voltage V_R

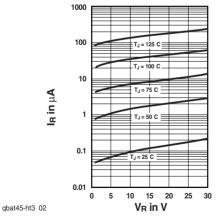
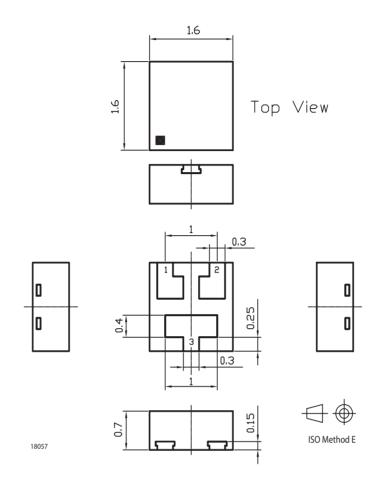


Figure 2. Typical Variation of Reverse Current at Various Temperatures



Vishay Semiconductors

Package Dimensions in mm



BAT54-HT3 to BAT54S-HT3

Vishay Semiconductors



Ozone Depleting Substances Policy Statement

It is the policy of Vishay Semiconductor GmbH to

- 1. Meet all present and future national and international statutory requirements.
- 2. Regularly and continuously improve the performance of our products, processes, distribution and operating systems with respect to their impact on the health and safety of our employees and the public, as well as their impact on the environment.

It is particular concern to control or eliminate releases of those substances into the atmosphere which are known as ozone depleting substances (ODSs).

The Montreal Protocol (1987) and its London Amendments (1990) intend to severely restrict the use of ODSs and forbid their use within the next ten years. Various national and international initiatives are pressing for an earlier ban on these substances.

Vishay Semiconductor GmbH has been able to use its policy of continuous improvements to eliminate the use of ODSs listed in the following documents.

- 1. Annex A, B and list of transitional substances of the Montreal Protocol and the London Amendments respectively
- 2. Class I and II ozone depleting substances in the Clean Air Act Amendments of 1990 by the Environmental Protection Agency (EPA) in the USA
- 3. Council Decision 88/540/EEC and 91/690/EEC Annex A, B and C (transitional substances) respectively.

Vishay Semiconductor GmbH can certify that our semiconductors are not manufactured with ozone depleting substances and do not contain such substances.

We reserve the right to make changes to improve technical design and may do so without further notice.

Parameters can vary in different applications. All operating parameters must be validated for each customer application by the customer. Should the buyer use Vishay Semiconductors products for any unintended or unauthorized application, the buyer shall indemnify Vishay Semiconductors against all claims, costs, damages, and expenses, arising out of, directly or indirectly, any claim of personal damage, injury or death associated with such unintended or unauthorized use.

> Vishay Semiconductor GmbH, P.O.B. 3535, D-74025 Heilbronn, Germany Telephone: 49 (0)7131 67 2831, Fax number: 49 (0)7131 67 2423

Document Number 85690 www.vishay.com Rev. 5, 11-Sep-03